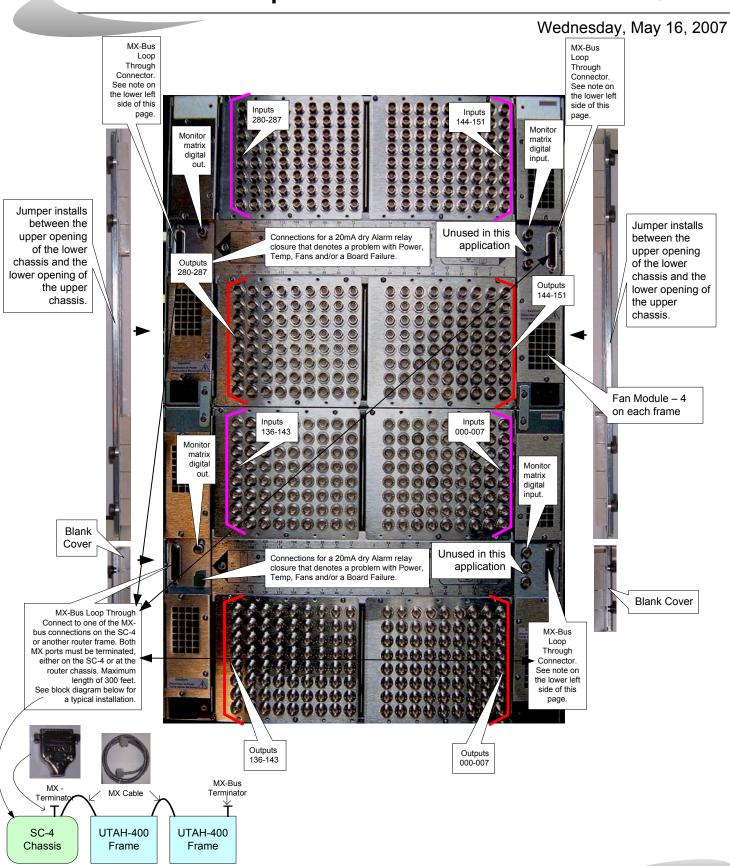

UTAH-400 Non-Expandable V-288 Frame Rear View



UTAH-400 Non-Expandable V-288 Frame Side View


Wednesday, May 16, 2007

Note: one terminator and one jumper needs to be installed on each side of the chassis'.



UTAH-400 Non-Expandable V-288 Frame Front View

Wednesday, May 16, 2007



Crosspoint Card and Control Card Details

Wednesday, May 16, 2007

